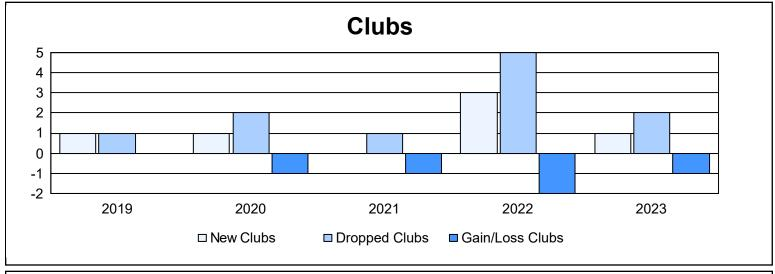
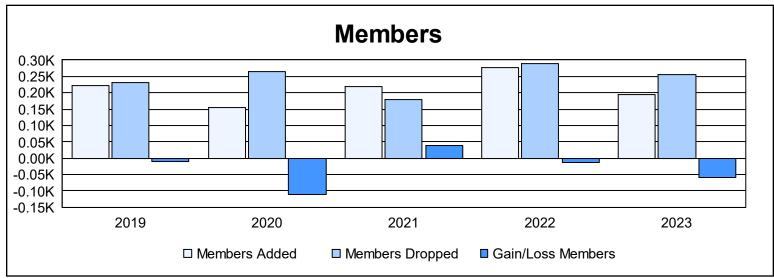
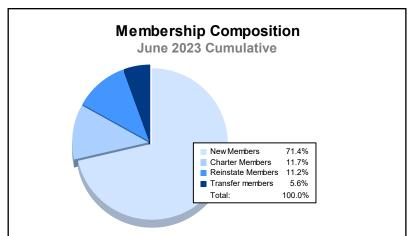
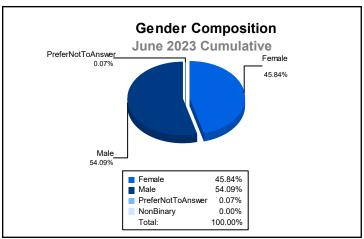
District 50 As of June 2023 Cumulative

Year	New Clubs	Dropped Clubs	Gain/ Loss Clubs	New Members	Charter Members	Reinstate Members	Transfer Members	Total Member Added	Total Members Dropped	Gain/ Loss Members
2018-2019	1	1	0	173	34	7	9	223	232	-9
2019-2020	1	2	-1	108	19	20	8	155	266	-111
2020-2021	0	1	-1	184	2	18	14	218	179	39
2021-2022	3	5	-2	173	73	10	21	277	289	-12
2022-2023	1	2	-1	140	23	22	11	196	255	-59
Average	1	2	-1	156	30	15	13	214	244	-30









MBR0065 Page 2 of 2 3/6/2024 2:30:45PM